Tooth Mould Chart Guide for Tooth Form and Size





- ★ Multiple bio-forms of moulds for choice
- ★ Over 35 years' experience in clinical use
- ★ Classical 16 A-D shades and bleach shades available
- ★ Highly cost-effective and reliable





Add / No. 68 Shanhai Road, Donggang District, Rizhao City, Shandong Province, 276800, P.R. China.

Tel / +86 (633) 2277268 marketing@hugedental.com www.hugedental.com













Stable quality, fit user habits

With over 30 years clinical application experience, KAILI has taken into account the improvement of user experience while ensuring high-quality.



Natural appearance and easy to use



- >> Two-layer effect and multiple familiar moulds
- >> Labeling patent technology without wax, convenient to use
- >> Reasonable price and good quality
- >> New 30S and 32S in posteriors give more solutions

Performance Features

Long-term clinical experience gains KAILI a better quality and performance.

Imported raw material and advanced technology, foundation of great performance

Made from high-quality PMMA material enhanced with cross-linking agents

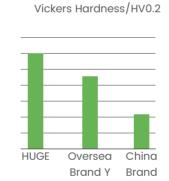
Minimum water absorption and better wear resistance

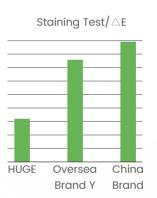
Resistant to discoloration and anti-aging ability

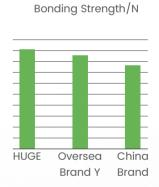
Excellent hardness and stable quality

Multiple thermal press molding technology

Physical Property^[1]









KAILI **Artificial Denture Teeth**

Focus on aesthetics, function and performance.

Moulds

- >> 9 upper anterior moulds
- >> 5 lower anterior moulds
- >> 12 posterior moulds

Shades

- >> Classical 16 A-D shades
- >> Bleaching shades available at request: A0, A00

Packaging

- >> Anterior: 6×1×16/Box (6pcs/card, 16 cards/box)
- >> Posterior: 8×1×12/Box (8pcs/card, 12 cards/box)
- >> Full set: 28×1/Box (1 full set)
- >> Full sets: 28×1×4/Box (4 full sets)



6x1x16/box (6 pcs/card, 16 cards/box)



8x1x12/box (8 pcs/card, 12 cards/box)



28x1x4/box (4 sets/box)

HUGE Digitalife™ Denture Solution


HUGE Digitalife™ is our state-of-the-art Digital Denture Design Concept. It features the harmonious integration of base and denture teeth.

We've now made our entire range of tooth libraries available for 3Shape and exocad. With our functional designs and aesthetically pleasing results, we hope both your professional team and your patients will appreciate the quality of dentures made from digitally fabricated bases and prefabricated teeth.



01 >> Oral Scan





02 >> CAD Process



i-Vinci Intraoral Scanners

HUGE Tooth Libraries available in 3shape ≥ and **exocad**

3D Denture Base Resin **3D Printer**



05 << Great Result



04 << Teeth Bonding



03 << Mill Base

Enjoy Perfect Smiles

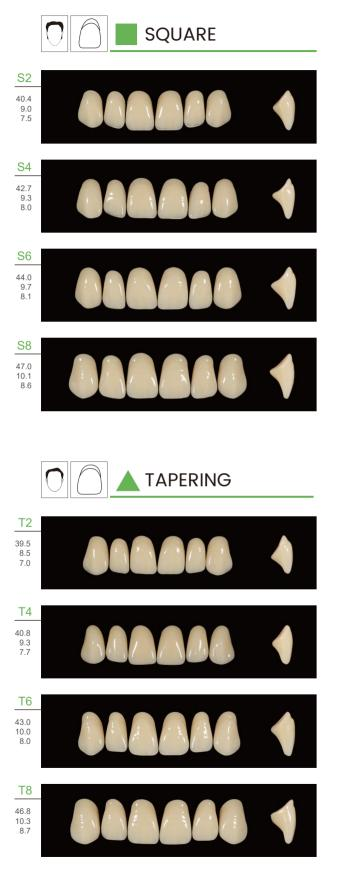
HUGE Prefabricated Synthetic Polymer Teeth HUGE Digital Bond Kit

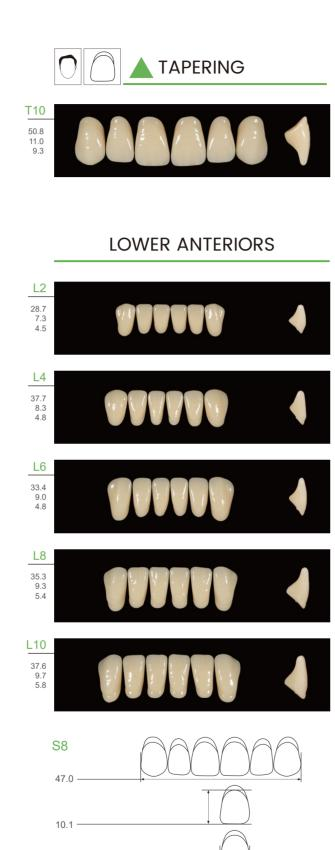
HUGE Pink PMMA BLOCK Milling Machine









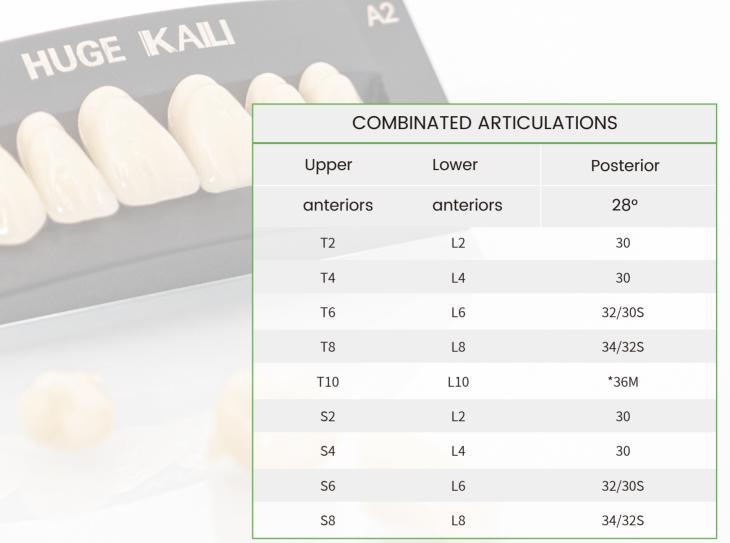


POSTERIORS 28° 30 ← 7.0 → ← 9.0 → € 9.6 → 30S € 8.5 → ← 9.1 → ← 10.1 →

All measurements in millimeters.







- >> the dimensions of the teeth have a tolerance of 5% less than from the values shown in the mould chart;
- >> Colour and blending of shades: designed as per the natural tooth structure to make the tooth show the translucent opalescence effect in shade and it's transition for enamel and dentine;
- >> No porosity and other defects: no porosity or defects, such as rough trimming, rough finish or visible impurities on the coronal surfaces;